

Kwalu Features

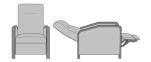
Product Dimensions and Specs

Overall 29W 34.75D 43.5H Seat 23.25W 21.75D 19H

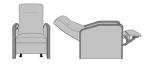
Arm 26H Extended 64.5W Wt. 110 lbs Wt. Capacity 350 lbs



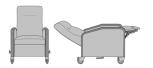
Product Statement of Line Images



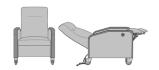




Acute Momentum Rocker Recliner Model: 880302 29W 34.75D 43.5H 26AH 64.5Ext. Depth



Acute Momentum Trendelenburg Recliner Model: 880502 28.25W 32D 43H 25.5AH 66Ext. Depth



Acute Momentum Motorized Trendelenburg Model: 890902 29W 33D 43H 26AH 66Ext. Depth



Product Features



Durable Finish

Kwalu's solid surface (1/8" thick) proprietary finish doesn't have any of the drawbacks of wood. The frames are moisture impervious, graffiti-resistant, easy to clean and maintenance-free.



Release Latch

Recessed release latch on inside right arm engages reclining mechanism as it locks rocking mechanism.



Concealed Cleanout

Concealed cleanout eliminates a debris build-up behind the seat cushion.



Three Position Recliner

The three-position recliner fully extends to a depth of 64.5 inches.



Easy to Clean

Clorox Healthcare and Kwalu are partnering to promote cleaner surfaces. Kwalu chairs have no topical coatings, so sanitizing solutions commonly used in healthcare environments can be used - including 100% bleach – without degrading the finish.

<u>Learn More ></u>

Product Foam

Foam is compliant with CAL 117 and AB 2998

Product Glides

Metal Screw in Glide with Teflon Cap



Product Finishes

Frame Finish





Product Environmental Certifications



