

Kwalu Features

Product Dimensions and Specs

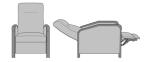
 Overall
 28.25W 32D 43H

 Seat
 22.75W 20.5D 19H

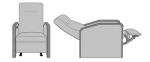
Arm 25.5H Extended 66W Wt. 95 lbs Wt. Capacity 350 lbs



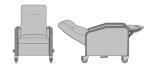
Product Statement of Line Images



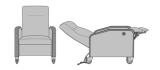




Acute Momentum Rocker Recliner Model: 880302 29W 34.75D 43.5H 26AH 64.5Ext. Depth



Acute Momentum Trendelenburg Recliner Model: 880502 28.25W 32D 43H 25.5AH 66Ext. Depth



Acute Momentum Motorized Trendelenburg Model: 890902 29W 33D 43H 26AH 66Ext. Depth



Product Features





Kwalu's GetWell Patient Room was awarded a Nightingale Innovation Award for Surfacing Material.

Learn More >



Durable Finish

Kwalu's solid surface (1/8" thick) proprietary finish doesn't have any of the drawbacks of wood. The frames are moisture impervious, graffiti-resistant, easy to clean and maintenance-free.



Easy to Grasp Handgrip

Extended arm creates easy to grasp handgrip.



Concealed Cleanout

Concealed cleanout eliminates a debris build-up behind the seat cushion.



Trendelenburg Mechanism

While at the fully reclined position depth of 66 inches only staff can engage the latch accessible at the base on either side of the chair while pushing on back to activate the Trendelenburg mechanism.



Easy to Clean

Clorox Healthcare and Kwalu are partnering to promote cleaner surfaces. Kwalu chairs have no topical coatings, so sanitizing solutions commonly used in healthcare environments can be used - including 100% bleach - without degrading the finish.

Learn More >

Product Foam

Foam is compliant with CAL 117 and AB 2998



Product Finishes

Frame Finish





Product Environmental Certifications



