

## Kwalu Features

# Product Dimensions and Specs

Overall 34.5W 23.75D 71H

**Wt.** 241 lbs



# Product Statement of Line Images



Chicago Double Wardrobe, No Drawers, 2 Doors Model: CCWR02 34.5W 23.75D 71H



Chicago Double Wardrobe, 2 Drawers, 2 Doors Model: CCWR22 34.5W 23.75D 71H




Chicago Armoire Wardrobe, 3 Drawers, 3 Doors, Right-Hinged Model: CCAW33R 45.5W 23.75D 71H



Chicago Single Wardrobe, 1 Drawer, 1 Door, Left-Hinged Model: CCWR11L 25W 23.75D 71H



Chicago Double Wardrobe, 1 Drawer, 2 Doors Model: CCWR12 34.5W 23.75D 71H

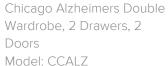



Chicago Single Wardrobe, No Drawers, 1 Door, Left-Hinged Model: CCWR01L 25W 23.75D 71H



Wardrobe, 2 Drawers, 2 Doors

34.5W 23.75D 71H






Chicago Single Wardrobe, 2 Drawers, 1 Door, Left-Hinged Model: CCWR21L 25W 23.75D 71H





Chicago Single Wardrobe, 1 Drawer, 1 Door, Right-Hinged Model: CCWR11R 25W 23.75D 71H



Chicago Single Wardrobe, No Chicago Single Wardrobe, 2 Model: CCWR01R 25W 23.75D 71H



Drawers, 1 Door, Right-Hinged Drawers, 1 Door, Right-Hinged Model: CCWR21R 25W 23.75D 71H



## **Product Features**



Durable Finish

Kwalu's proprietary finish doesn't have any of the drawbacks of wood. The finish is moisture impervious, easy to clean and maintenance-free.



Wall Mount Hardware

The kit and instructions for wall mounting are included with this product. The wall mount instructions provided must be followed carefully for a secure, durable, and long-lasting solution to ensure the safety of the unit and the user.



Contrasting Finish

Choose from an array of dual toned contrasting finishes.



Door Hinges

100° self-closing, kitchen-grade Blum® Euro Hinges provide a smooth motion.



Drawers

Are constructed with both dowel and mechanical fasteners for additional strength, Ball bearing removable slides are fully extendable.



Clothes Rod

Standard clothing rod may be attached at ADA height of 48" from the floor.



Other Wardrobe Styles

Chicago wardrobes include a number of Single and Double styles.

Learn more >



## **Product Finishes**

## Cylinder Leg Finish



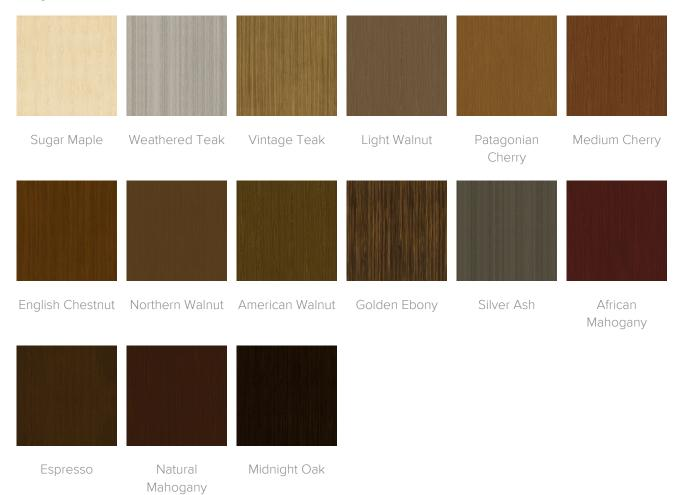
Metal - Brushed Aluminum

#### Casegood Finish





#### Inlay Finish



## **Product Environmental Certifications**



