

### Kwalu Features

### Kwalu Classic Solid Surface

- Kwalu's proprietary outer shell is a technologically advanced, robust solid surface polymer material (1/8" thick)
- Non-coated
- Offers a warm, pleasant, wood-like temperature to the touch

### Moisture Impervious

• Our Kwalu material is smooth, non-porous, and liquid impervious

### Proprietary Maintenance-Free Finish

- Chemical, impact, ink, and scratch resistant
- Will not chip or crack
- 100% free of short-lived catalytic lacquers, polyurethane varnishes, delicate wood veneers, and de-laminating HPL's
- Repairable with quick strokes of steel wool
- Look of wood's enduring beauty, without undertaking its costly setbacks

### Easy to Clean

- Withstands rigorous cleaning regime
- 100% bleach cleanable
- Chemically resistant, entirely smooth, high-performance solid surface (1/8" thick)
- Provide long term cleanability
- Survives All EPA's Cleaning-Disinfectant Agents
- Survives Clorox's Healthcare Portfolio of Cleaning-Disinfectant Products

### Patented Steel-Reinforced Joint Technology

- Patented inner steel-reinforced joint system holds frame together
- Eliminates costly and injury-prone construction failures
- No dowels or screws used to hold frame together

### 24/7 10-Year Performance Warranty on Kwalu-made Frames

- Kwalu's warranty is to term, not pro-rated
- Guaranteeing both the furniture construction and Kwalu finish
- For full details of warranty offered, including any bought-out items, please refer to the Terms and Conditions of Sale https://www.kwalu.com/sales-terms-conditions/

### Eco-friendly

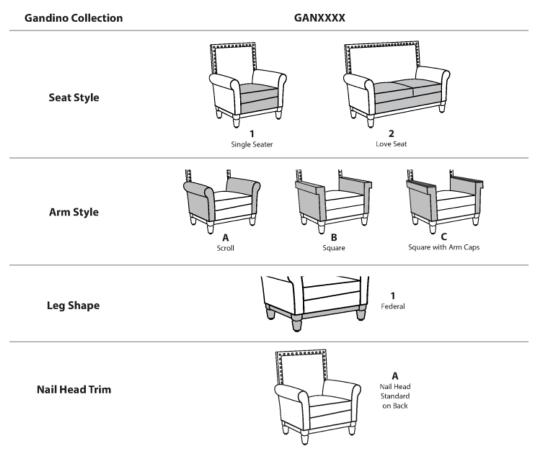
- LEED credits available for "Material + Resources" and "Indoor Environmental Air Quality"
- Made in North America
- 99% recycled inner-steel framing and long-lasting polymers
- CARB Compliant



# Product Dimensions and Specs

Overall	34.5W 31D 40.5H
Seat	22.5W 20D 19H
Arm	25H
Wt.	105 lbs
Wt. Capacity	350 lbs

# Product Configurations



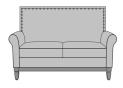


# Product Statement of Line Images







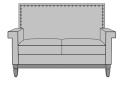


Gandino Lounge Chair, Scroll Arm Model: GAN1A1A 34.5W 31D 40.5H 25AH

Gandino Lounge Chair, Square Arm without Arm Caps Square Arm with Arm Caps Model: GAN1B1A 34.5W 31D 40.5H 25AH

Gandino Lounge Chair, Model: GAN1C1A 34.5W 31D 40.5H 25AH

Gandino Love Seat, Scroll Arm Model: GAN2A1A 58.5W 31D 40.5H 25AH



Gandino Love Seat, Square Arm without Arm Caps Model: GAN2B1A 58.5W 31D 40.5H 25AH

Gandino Love Seat, Square Arm with Arm Caps Model: GAN2C1A 58.5W 31D 40.5H 25AH

# kwalu.

## **Product Features**



Steel Reinforced

Our patented steelreinforced joint system uses over 20 pieces of steel in most Kwalu chairs. Stop ongoing and costly furniture replacement.



Cushion

Removable seat cushion prevents buildup of debris and provides for easy maintenance.



Optional Arm Style

Choose from 3 optional arm styles - Scroll, Square or Square with Arm Caps.



Optional Kwalu Arms

Arm caps of Kwalu material are optional and only available on square arm style.

Number of Seats

Choose from 2 seat styles - lounge chair and love seat.

Learn more >



10 Year Warranty

We offer a 10 Year Performance Warranty on both construction and finish, so the product is guaranteed to stay looking like new for 10 years.

Learn More >

#### Learn More >

# **Product Foam**

Foam is compliant with CAL 117 and AB 2998

### **Product Glides**

Clear Plastic Butyl Screw in Glide





# Product Finishes

Base Finish

Sugar Maple	Weathered Teak	Northern Oak	Vintage Teak	Patagonian Cherry	Northern Walnut
Medium Cherry	English Chestnut	Light Walnut	Silver Ash	Golden Ebony	African Mahogany
Espresso	Natural Mahogany	Midnight Oak	Blackwood	Premium Platinum	Premium Soft Gold



Premium Pure Copper Premium Black



# Product Environmental Certifications

