

### Kwalu Features

## Product Dimensions and Specs


 Overall
 25W 23.75D 71H

 Wt.
 172 lbs




#### Product Statement of Line Images





Hollywood Double Wardrobe, No Drawers, 2 Doors Model: HLWR02 34.5W 23.75D 71H

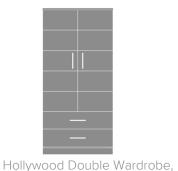
Hollywood Double Wardrobe, 1 Drawer, 2 Doors Model: HLWR12 34.5W 23.75D 71H



Wardrobe, 2 Drawers, 2 Doors Model: HLALZ 34.5W 23.75D 71H



Hollywood Alzheimers Double Hollywood Single Wardrobe, 2 Drawers, 1 Door, Left-Hinged Model: HLWR21L 25W 23.75D 71H



2 Drawers, 2 Doors

Model: HLWR22

34.5W 23.75D 71H

Hollywood Single Wardrobe,

No Drawers, 1 Door, Left-


Hinged

Model: HLWR01L

25W 23.75D 71H



Hollywood Single Wardrobe, 1 Drawer, 1 Door, Left-Hinged Model: HLWR11L 25W 23.75D 71H



Hollywood Single Wardrobe, 2 Drawers, 1 Door, Right-Hinged Model: HLWR21R 25W 23.75D 71H

# kwalu.





Hollywood Single Wardrobe, No Drawers, 1 Door, Right-Hinged Model: HLWR01R 25W 23.75D 71H

Hollywood Single Wardrobe, 1 Drawer, 1 Door, Right-Hinged Model: HLWR11R 25W 23.75D 71H




### **Product Features**



Durable Finish

Kwalu's proprietary finish doesn't have any of the drawbacks of wood. The finish is moisture impervious, easy to clean and maintenance-free.



Wall Mount Hardware

The kit and instructions for wall mounting are included with this product. The wall mount smooth motion. instructions provided must be followed carefully for a secure, durable, and longlasting solution to ensure the safety of the unit and the user.



Door Hinges

100° self-closing, kitchen-grade Blum® Euro Hinges provide a

Drawers

Are constructed with both dowel and mechanical fasteners for additional strength. 100lb static and dynamic load Euro Drawer Slides allow for easy opening and closing.



Clothes Rod

Standard clothing rod may be attached at ADA height of 48" from the floor.



Aluminum Inlay

This collection is identified by 3/8" brushed aluminum inlays.



Other Wardrobe Styles

Hollywood wardrobes include a number of Single and Double styles.

Learn more >



### **Product Finishes**

#### Casegood Finish

Sugar Maple	Weathered Teak	Vintage Teak	Light Walnut	Patagonian Cherry	Medium Cherry
English Chestnut	Northern Walnut	American Walnut	Golden Ebony	Silver Ash	African Mahogany

Espresso

Natural Mahogany Midnight Oak

#### Product Environmental Certifications

