

Kwalu Features

Product Dimensions and Specs

Overall 48W 18D 32H

Wt. 140 lbs



Product Statement of Line Images









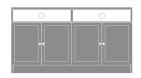
Shelves - 72"W Model: LAMUC04S72 72W 18D 32H


Drawers – 60"W Model: LAMUC44S60 60W 18D 32H

Lancaster Media Console with Lancaster Media Console with Lancaster Media Storage Shelves – 48"W Model: LAMUC02S48 48W 18D 32H

Base - 36"W Model: LAMCB22S 36W 18D 32H









Drawers - 48"W Model: LAMUC22S48 48W 18D 32H


Lancaster Media Console with Lancaster Media Console with Lancaster Media Unit with Shelves – 60"W Model: LAMUC04S60 60W 18D 32H

Drawers - 120"W Model: LAMUCSD10 120W 18D 80H


Lancaster Media Console with Drawers – 72"W Model: LAMUC44S72 72W 18D 32H



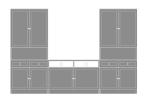




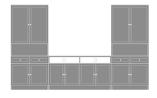
Lancaster Media Unit with Drawers – 132"W Model: LAMUCSD11 132W 18D 80H




Lancaster Media Unit with Drawers – 144"W Model: LAMUCSD12 144W 18D 80H



Lancaster Media Unit with Open Shelves – 120"W Model: LAMUCSS10 120W 18D 80H



Lancaster Media Unit with Open Shelves – 132"W Model: LAMUCSS11 132W 18D 80H



Lancaster Media Unit with Open Shelves – 144"W Model: LAMUCSS12 144W 18D 80H



Product Features



Durable Finish

Kwalu's proprietary finish doesn't have any of the drawbacks of wood. The finish is moisture impervious, easy to clean and maintenance-free.



Chamfered Frames

The raised overlay on this collection adds a classic style feature.



Door Hinges

100° self-closing, kitchen-grade Blum® Euro Hinges provide a smooth motion.



Adjustable Shelf

Unit includes adjustable enclosed shelves.



Optional Drawers

Drawers are available and are optional.



Optional Widths

Choose from 3 optional widths - 48", 60"or 72".



Product Finishes

Casegood Finish



Product Environmental Certifications



