

## Kwalu Features

# Product Dimensions and Specs

 Overall
 33W 32.75D 34.25H

 Seat
 20.5W 20D 19H

 Arm
 25H

 Wt.
 70 lbs

 Wt. Capacity
 350 lbs

Notes

# **Product Configurations**

Mantova Collection	MTVAXXXX	
Number of Seats	11 Lounge	21 Love Seat
Piping Style	O No Piping	1 Piping
Nail Head Trim	O No Nail Head Trim	1 With Nall Head Trim
Seat Construction		
	Loose Seat Cushion (Recommended for Senior Living application)	*FS Fixed Seat Cushion (Recommended for Healthcare application)

\* Fixed Seat option is not available with piping or nail heads



# Product Statement of Line Images



Mantova Lounge Chair, without Piping, without Nail Head Detail, Fixed Seat Cushion Model: MTVA1100FS 33W 32.75D 34.25H 25AH



Mantova Lounge Chair, without Piping, without Nail Head Detail, Loose Seat Cushion Model: MTVA1100LS 33W 32.75D 34.25H 25AH



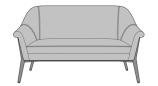
Mantova Lounge Chair, without Piping, with Nail Head Details, Loose Seat Cushion Model: MTVA1101LS 33W 32.75D 34.25H 25AH



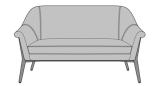
Mantova Lounge Chair, with Piping, without Nail Head Detail, Loose Seat Cushion Model: MTVA1110LS 33W 32.75D 34.25H 25AH



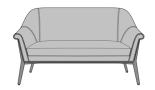
Mantova Lounge Chair, with Piping, with Nail Head Detail, Loose Seat Cushion Model: MTVA1111LS 33W 32.75D 34.25H 25AH



Mantova Love Seat, without Piping, without Nail Head Detail, Fixed Seat Cushion Model: MTVA2100FS 58.25W 32.75D 34.25H 25AH

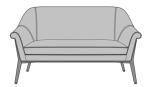


Mantova Love Seat, without Piping, without Nail Head Detail, Loose Seat Cushion Model: MTVA2100LS 58.25W 32.75D 34.25H 25AH

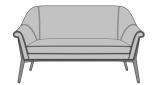


Mantova Love Seat, without Piping, with Nail Head Detail, Loose Seat Cushion Model: MTVA2101LS 58.25W 32.75D 34.25H 25AH









Mantova Love Seat, with Piping, with Nail Head Detail, Loose Seat Cushion Model: MTVA2111LS 58.25W 32.75D 34.25H 25AH



### **Product Features**



Durable Finish

Kwalu's solid surface (1/8" thick) proprietary finish doesn't have any of the drawbacks of wood. The frames are moisture impervious, graffiti-resistant, easy to clean and maintenancefree.



Steel Reinforced

Our patented steelreinforced joint system uses over 20 pieces of steel in most Kwalu chairs. Stop ongoing and costly furniture replacement.



Concealed Cleanout

Concealed cleanout eliminates a debris build-up behind the seat cushion.



Optional Piping

Available with piping on front arms and front panel. Not available for units with Non-Removable Seat Cushion.



Optional Nail Head Trim

Optional nail head trim available on front arms and front panel. Not available for units with Non-Removable Seat



Number of Seats

Choose from 2 seat styles - lounge and love seat.

#### Learn More >



Optional Seat

Choose the best seat cushion for your application, a non-removable seat cushion for healthcare, or a loose seat cushion for senior living.

# **Product Foam**

Foam is compliant with CAL 117 and AB 2998

### **Product Glides**



Clear Plastic Butyl Screw in Glide



## **Product Finishes**

#### Base Finish





# Product Environmental Certifications



