

# Kwalu Features


# Product Dimensions and Specs


 Overall
 34.5W 23.75D 71H

 Wt.
 239 lbs




# Product Statement of Line Images





Mission Alzheimers Double Wardrobe, 2 Drawers, 2 Doors Model: MIALZ 34.5W 23.75D 71H

Drawers, 2 Doors Model: MIWR02 34.5W 23.75D 71H




Mission Double Wardrobe, No Mission Single Wardrobe, No Drawers, 1 Door, Left-Hinged Model: MIWR01L 25W 23.75D 71H



Mission Single Wardrobe, 1 Drawer, 1 Door, Left-Hinged Model: MIWR11L 25W 23.75D 71H




Mission Armoire Wardrobe, 3 Drawers, 3 Doors, Right-Hinged Model: MIAW33R 45.5W 23.75D 71H



Mission Double Wardrobe, 2 Drawers, 2 Doors Model: MIWR22 34.5W 23.75D 71H




Mission Single Wardrobe, 2 Drawers, 1 Door, Left-Hinged Model: MIWR21L 25W 23.75D 71H




Mission Double Wardrobe, 1 Drawer, 2 Doors Model: MIWR12 34.5W 23.75D 71H

# kwalu.

### MISSION DOUBLE WARDROBE, 1 DRAWER, 2 DOORS PRODUCT SPECIFICATIONS







Mission Single Wardrobe, No Drawers, 1 Door, Right-Hinged Model: MIWR01R 25W 23.75D 71H

Mission Single Wardrobe, 1 Drawer, 1 Door, Right-Hinged Model: MIWR11R 25W 23.75D 71H

Mission Single Wardrobe, 2 Drawers, 1 Door, Right-Hinged Model: MIWR21R 25W 23.75D 71H



# Product Features



Durable Finish

Kwalu's proprietary finish doesn't have any of the drawbacks of wood. The finish is moisture impervious, easy to clean and maintenance-free.



Wall Mount Hardware

The kit and instructions for wall mounting are included with this product. The wall mount instructions provided must be followed carefully for a secure, durable, and longlasting solution to ensure the safety of the unit and the user.



Chamfered Frames

The raised overlay on this collection adds a classic style feature.



Door Hinges

100° self-closing, kitchen-grade Blum® Euro Hinges provide a smooth motion.



Drawers

Are constructed with both dowel and mechanical fasteners for additional strength. 100lb static and dynamic load Euro Drawer Slides allow for easy opening and closing.



Clothes Rod

Standard clothing rod may be attached at ADA height of 48" from the floor.



Other Wardrobe Styles

Mission wardrobes include a number of Single and Double styles.

Learn More >



# Product Finishes

#### Casegood Finish

| Sugar Maple      | Weathered Teak  | Vintage Teak    | Light Walnut | Patagonian<br>Cherry | Medium Cherry       |
|------------------|-----------------|-----------------|--------------|----------------------|---------------------|
|                  |                 |                 |              |                      |                     |
| English Chestnut | Northern Walnut | American Walnut | Golden Ebony | Silver Ash           | African<br>Mahogany |
|                  |                 |                 |              |                      |                     |

Espresso

Natural Mahogany Midnight Oak

# Product Environmental Certifications

