

### Kwalu Features

# Product Dimensions and Specs

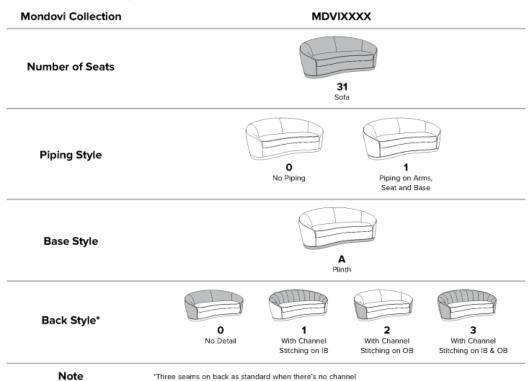
Overall 84W 38.5D 34.5H Seat 62W 20.5D 19.5H

 Arm
 25H

 Wt.
 225 lbs

 Wt. Capacity
 750 lbs

# **Product Configurations**



stitching option selected.

Page 1 of 4



# Product Statement of Line Images



Mondovi Sofa, No Piping, Plinth Base, No Back Detail Model: MDVI310A0 84W 38.5D 34.5H 25AH



Mondovi Sofa, No Piping, Plinth Base, Channel Stitching on IB Model: MDVI310A1 84W 38.5D 34.5H 25AH




Mondovi Sofa, No Piping, Plinth Base, Channel Stitching on OB Model: MDVI310A2 84W 38.5D 34.5H 25AH



Mondovi Sofa, No Piping, Plinth Base, Channel Stitching on IB & OB Model: MDVI310A3 84W 38.5D 34.5H 25AH



Mondovi Sofa, Piping, Plinth Base, No Back Detail Model: MDVI311A0 84W 38.5D 34.5H 25AH



Mondovi Sofa, Piping, Plinth Base, Channel Stitching on IB Model: MDVI311A1 84W 38.5D 34.5H 25AH



Mondovi Sofa, Piping, Plinth Base, Channel Stitching on OB Model: MDVI311A2 84W 38.5D 34.5H 25AH



Mondovi Sofa, Piping, Plinth Base, Channel Stitching on IB & OB Model: MDVI311A3 84W 38.5D 34.5H 25AH



# **Product Features**



Durable Finish

Kwalu's proprietary finish doesn't have any of the drawbacks of wood. The finish is moisture impervious, easy to clean and maintenance-free.



Concealed Cleanout

Concealed cleanout eliminates a debris build-up behind the seat cushion.



Removable Seat Board

Removable seat board prevents buildup of debris and provides for easy maintenance.



Kidney Shape

The curved kidney shape adds a modern flair to the Mondovi Sofa.



Optional Piping

Optional piping available on arms, back, seat cushion and along the base.



Optional Channel Stitching Detail

Available with Optional Channel Stitching on the outside back, inside back and on both options.

#### Product Foam

Foam is compliant with CAL 117 and AB 2998

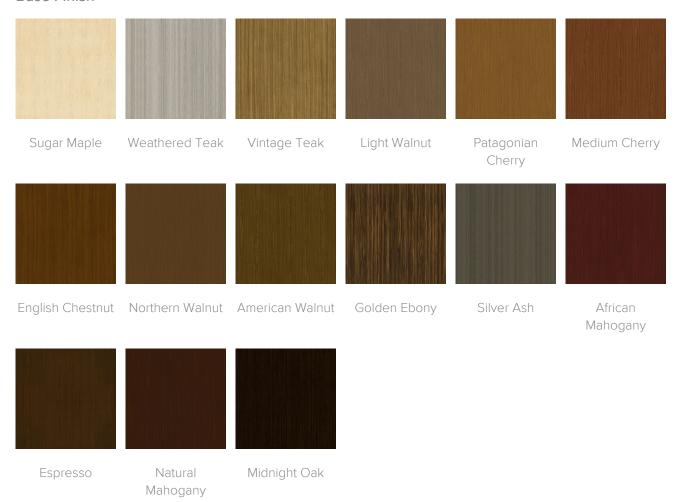
#### **Product Glides**

Nylon Knock in Glide 7/8 inch



## **Product Finishes**

#### Base Finish



## **Product Environmental Certifications**



