

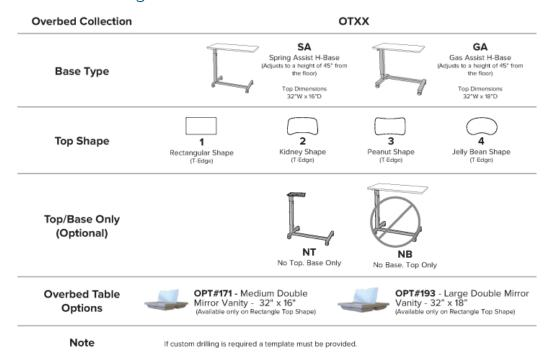
Kwalu Features

Product Dimensions and Specs

Overall 32W 18D 27H

Wt. 41 lbs


Product Configurations



Page 1 of 4



Product Statement of Line Images



Overbed Table Gas Assist H-Base - 32"W x 18"D Rectangular Top Model: OTGA1 32W 18D 27H



Overbed Table Gas Assist Тор Model: OTGA2 32W 18D 27H



Overbed Table Gas Assist $H-Base-32"W\times18"D$ Kidney $H-Base-32"W\times18"D$ Peanut $H-Base-32"W\times18"D$ Jelly Тор Model: OTGA3 32W 18D 27H



Overbed Table Gas Assist Bean Top Model: OTGA4 32W 18D 27H



Overbed Table Spring Assist H-Base - 32"W x 16"D Rectangular Top Model: OTSA1 32W 16D 28H



Overbed Table Spring Assist Тор Model: OTSA2 32W 16D 28H



Overbed Table Spring Assist $H-Base-32"W \times 16"D \text{ Kidney} \quad H-Base-32"W \times 16"D \text{ Peanut} \quad H-Base-32"W \times 16"D \text{ Jelly}$ Тор Model: OTSA3 32W 16D 28H



Overbed Table Spring Assist Bean Top Model: OTSA4 32W 16D 28H



Product Features



Durable Finish

Kwalu's proprietary finish doesn't have any of the drawbacks of wood. The finish is moisture impervious, easy to clean and maintenance-free.



Different Top Shapes

Rectangular top is standard; other top shapes, including Kidney, Peanut and Jelly Bean, are optional.



Gas Assist

The gas cylinder lift mechanism enables smooth and quiet height adjustment.



Adjustable Height

Table adjusts in height from 27" to 42".



Casters

Four non-locking 2" casters are standard.



Weight Capacity

The table holds 100 pounds of evenly distributed weight.



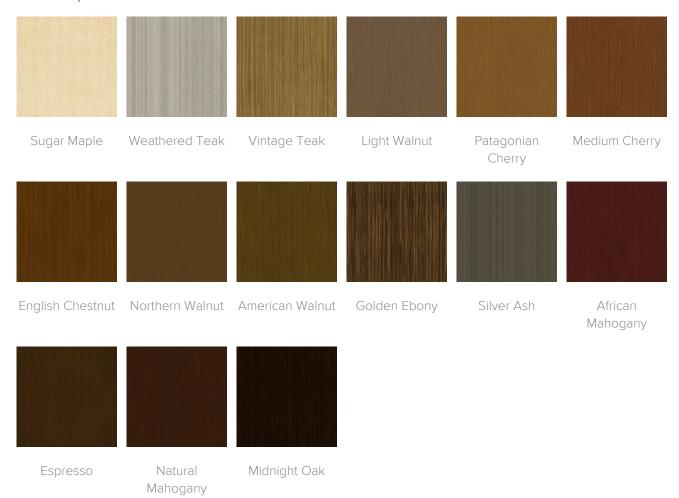
Optional Vanity Drawer

A vanity drawer for storage of personal items is available and is optional.



Product Finishes

Table Top Finish



Product Environmental Certifications

