

## Kwalu Features

# Product Dimensions and Specs

Overall 25W 23.25D 71H

**Wt.** 274 lbs



# Product Statement of Line Images



Tempe Armoire Wardrobe, 3 Drawers, 3 Doors, Right-Hinged Model: TEAW33R 45.5W 23.25D 71H




Tempe Single Wardrobe, 2 Drawers, 1 Door, Left-Hinged Model: TEWR21L 25W 23.25D 71H



Tempe Alzheimers Double Wardrobe, 2 Drawers, 2 Doors Model: TEALZ

34.5W 23.25D 71H



Tempe Single Wardrobe, 1 Drawer, 1 Door, Left-Hinged Model: TEWR11L 25W 23.25D 71H



Tempe Double Wardrobe, No Drawers, 2 Doors Model: TEWR02 34.5W 23.25D 71H



Tempe Single Wardrobe, No Drawers, 1 Door, Left-Hinged Model: TEWR01L 25W 23.25D 71H



Tempe Double Wardrobe, 1 Drawer, 2 Doors Model: TEWR12 34.5W 23.25D 71H



Tempe Double Wardrobe, 2 Drawers, 2 Doors Model: TEWR22 34.5W 23.25D 71H






Tempe Single Wardrobe, 2 Drawers, 1 Door, Right-Hinged Drawer, 1 Door, Right-Hinged Model: TEWR21R 25W 23.25D 71H



Tempe Single Wardrobe, 1 Model: TEWR11R 25W 23.25D 71H



Tempe Single Wardrobe, No Drawers, 1 Door, Right-Hinged Model: TEWR01R 25W 23.25D 71H



#### **Product Features**



Durable Finish

Kwalu's proprietary finish doesn't have any of the drawbacks of wood. The finish is moisture impervious, easy to clean and maintenance-free.



Wall Mount Hardware

The kit and instructions for wall mounting are included with this product. The wall mount adds a classic style instructions provided must be followed carefully for a secure, durable, and longlasting solution to ensure the safety of the unit and the user.



Chamfered Frames

The raised overlay on this collection is a contrasting finish and feature.



Door Hinges

100° self-closing, kitchen-grade Blum® Euro Hinges provide a smooth motion.



Clothes Rod

Standard clothing rod may be attached at ADA height of 48" from the floor.



Aluminum Feet

Raised on rust proof aluminum feet to allow ease of cleaning beneath casegood.



Other Wardrobe Styles

Tempe wardrobes include a number of Single and Double styles.

Learn more >



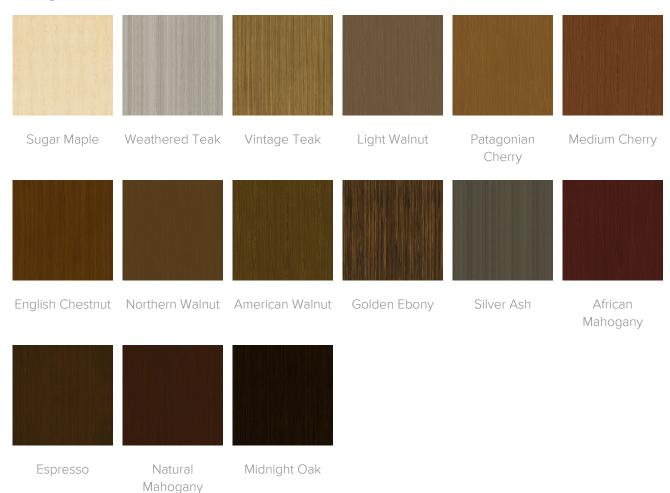
### **Product Finishes**

## Cylinder Leg Finish



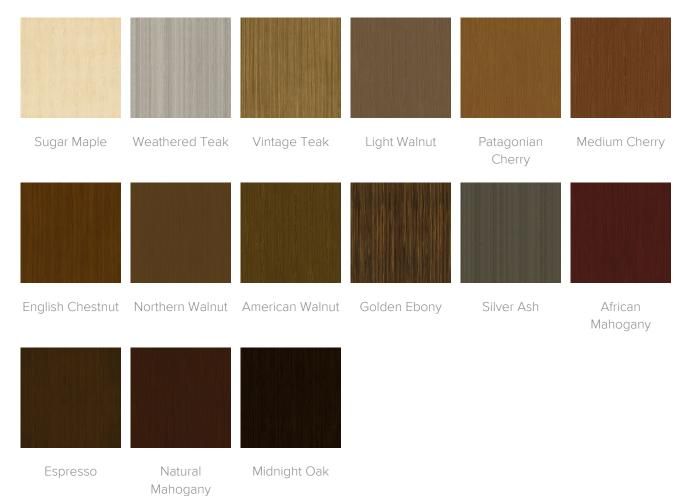
Metal - Brushed Aluminum

#### Casegood Finish





#### Chamfered Frame Finish



### **Product Environmental Certifications**



