

## Kwalu Features

# Product Dimensions and Specs

**Overall** 48W 16D 29H

**Wt.** 36 lbs



## Product Statement of Line Images



Victoria End Table, Oval Top Model: 08001 28W 22D 22H



Victoria End Table, Rectangular Top Model: 08401 27W 20D 22H



Victoria Coffee Table, Oval Top Model: 08021 44W 22D 16H



Victoria Coffee Table, Rectangular Top Model: 08421 44W 22D 16H



Victoria Console Table, Rectangular Top Model: 08511 48W 16D 29H



#### **Product Features**







Durable Finish

Kwalu's proprietary finish doesn't have any of the drawbacks of wood. The finish is moisture impervious, easy to clean and maintenance-free.

Other Table Styles

Collection includes coffee, end and sofa tables.

10 Year Warranty

We offer a 10 Year Performance Warranty on both construction and finish, so the product is guaranteed to stay looking like new for 10 years.

<u>Learn More ></u>

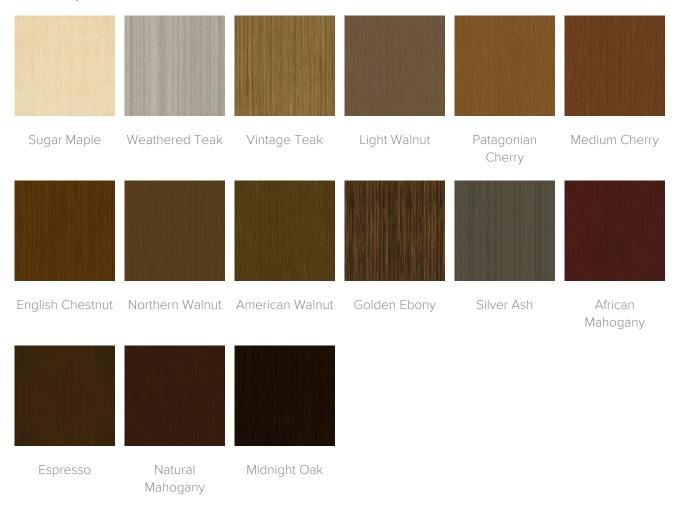
### **Product Glides**

Clear Plastic Butyl Screw in Glide




## **Product Finishes**

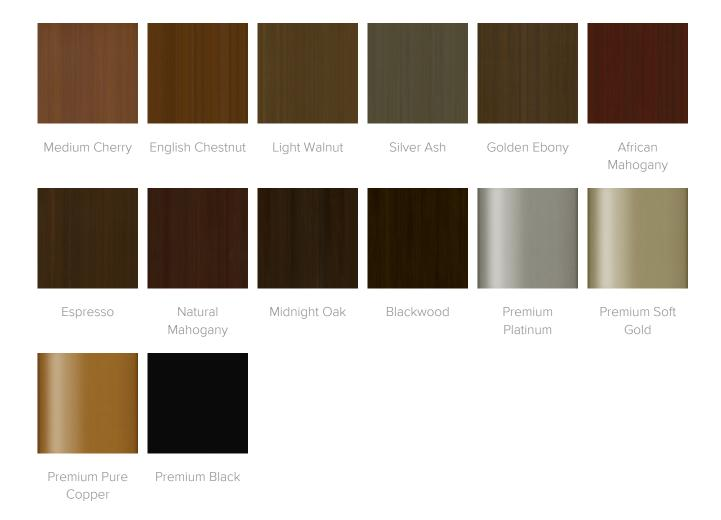
#### Table Top Finish



#### Table Leg Finish







## Product Environmental Certifications



