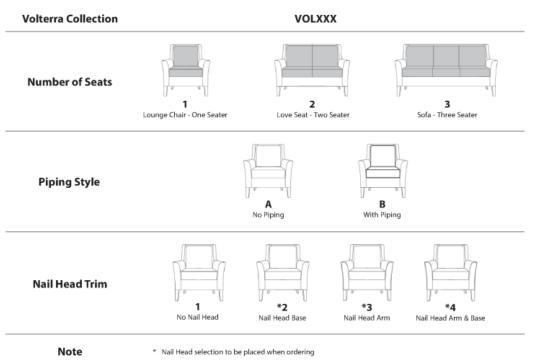


#### Kwalu Features

#### Product Dimensions and Specs

Overall	51.5W 34D 37H
Seat	40.5W 19D 19.5H
Arm	25.5H
Wt.	103 lbs
Wt. Capacity	525 lbs

#### Product Configurations





#### Product Statement of Line Images









Piping, without Nail Head Detail Model: VOL1A1 31.5W 34D 37H 25.5AH

Piping, Nail Head Detail Base Model: VOL1A2 31.5W 34D 37H 25.5AH

Piping, Nail Head Detail Arms Model: VOL1A3 31.5W 34D 37H 25.5AH

Volterra Lounge Chair, without Volterra Lounge Chair, without Volterra Lounge Chair, without Piping, Nail Head Detail Arms & Base Model: VOL1A4 31.5W 34D 37H 25.5AH



Volterra Lounge Chair, with Piping, without Nail Head Detail Model: VOL1B1 31.5W 34D 37H 25.5AH



Volterra Lounge Chair, with Piping, Nail Head Detail Base Model: VOL1B2 31.5W 34D 37H 25.5AH

Volterra Lounge Chair, with Piping, Nail Head Detail Arms Model: VOL1B3 31.5W 34D 37H 25.5AH



Volterra Lounge Chair, with Piping, Nail Head Detail Arms & Base Model: VOL1B4 31.5W 34D 37H 25.5AH

# kwalu.







Volterra Love Seat, without Piping, without Nail Head Detail Model: VOL2A1 51.5W 34D 37H 25.5AH

Volterra Love Seat, without Piping, Nail Head Detail Base Model: VOL2A2 51.5W 34D 37H 25.5AH

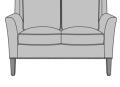
Volterra Love Seat, without Piping, Nail Head Detail Arms Model: VOL2A3 51.5W 34D 37H 25.5AH



Volterra Love Seat, without Piping, Nail Head Detail Arms & Base Model: VOL2A4 51.5W 34D 37H 25.5AH



Volterra Love Seat, with Piping, without Nail Head Detail Model: VOL2B1 51.5W 34D 37H 25.5AH



Volterra Love Seat, with Piping, Nail Head Detail Base Model: VOL2B2 51.5W 34D 37H 25.5AH

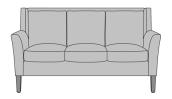


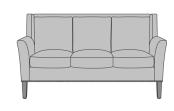
Volterra Love Seat, with Piping, Nail Head Detail Arms Model: VOL2B3 51.5W 34D 37H 25.5AH

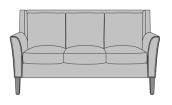


Volterra Love Seat, with Piping, Nail Head Detail Arms & Base Model: VOL2B4 51.5W 34D 37H 25.5AH





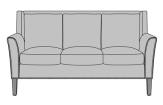




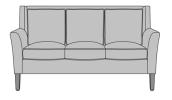
Volterra Sofa, without Piping, without Nail Head Detail Model: VOL3A1 72W 34D 37H 25.5AH

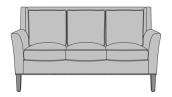
Volterra Sofa, without Piping, Nail Head Detail Base Model: VOL3A2 72W 34D 37H 25.5AH

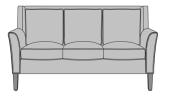
Volterra Sofa, without Piping, Nail Head Detail Arms Model: VOL3A3 72W 34D 37H 25.5AH

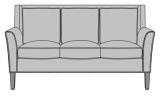


Volterra Sofa, without Piping, Nail Head Detail Arms & Base Model: VOL3A4 72W 34D 37H 25.5AH









Volterra Sofa, with Piping, without Nail Head Detail Model: VOL3B1 72W 34D 37H 25.5AH

Head Detail Base Model: VOL3B2 72W 34D 37H 25.5AH

Head Detail Arms Model: VOL3B3 72W 34D 37H 25.5AH

Volterra Sofa, with Piping, Nail Volterra Sofa, with Piping, Nail Volterra Sofa, with Piping, Nail Head Detail Arms & Base Model: VOL3B4 72W 34D 37H 25.5AH



#### **Product Features**



Durable Finish

Kwalu's solid surface (1/8" thick) proprietary finish doesn't have any of the drawbacks of wood. The frames are moisture impervious, graffiti-resistant, easy to clean and maintenancefree.



Removable Seat Deck

Removable seat deck prevents buildup of debris and provides for easy maintenance.



Optional Piping

Optional piping available on back and seat cushion only.



Optional Nail Head Trim

Optional nail head trim available on arms and around base only.



Number of Seats

Choose from 3 seat styles – lounge chair, love seat, and sofa.

Learn more >



10 Year Warranty

We offer a 10 Year Performance Warranty on both construction and finish, so the product is guaranteed to stay looking like new for 10 years.

Learn More >

# **Product Foam**

Foam is compliant with CAL 117 and AB 2998

#### **Product Glides**

Clear Plastic Butyl Screw in Glide



## Product Finishes

Leg Finish

Sugar Maple	Weathered Teak	Northern Oak	Vintage Teak	Patagonian Cherry	Northern Walnut
Medium Cherry	English Chestnut	Light Walnut	Silver Ash	Golden Ebony	African Mahogany



Premium Pure Copper Premium Black



### Product Environmental Certifications

